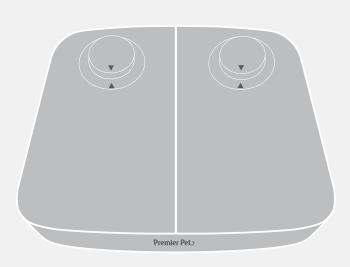
Premier Pet



Automatic Timer Pet Feeder - 2 Meal

GFD00-17006 | Product Manual



Have questions about your Pet Feeder or need training tips for your pet?

Our Customer Care representatives are here to help you.

Call our USA-based Customer Care Center at

+1 (866) 381-2785

This product includes a one year warranty.

Call, click, or chat with us before you return your product.

premierpet.com

Hereinafter Radio Systems Corporation and any other affiliate or Brand of Radio Systems Corporation may be referred to collectively as "We" or "Us".

IMPORTANT SAFETY INFORMATION

Explanation of Attention Words and Symbols used in this Product Manual



This is the safety alert symbol. It is used to alert you to potential personal injury hazards. Obey all safety messages that follow this symbol to avoid possible injury or death.

▲WARNING

WARNING indicates a hazardous situation which, if not avoided, could result in death or serious injury.

▲CAUTION

CAUTION, used with the safety alert symbol, indicates a hazardous situation which, if not avoided, could result in minor or moderate injury.

CAUTION

CAUTION, used without the safety alert symbol, indicates a hazardous situation which, if not avoided, could result in harm to your pet.

NOTICE

NOTICE is used to address practices not related to personal injury.

AWARNING

- When using this product, basic precautions should always be followed including: Read all
 instructions before using this product.
- · Do NOT place anything on top of the feeder. The unit starts automatically. Keep clear.
- Dispose of all packaging materials properly. Some items may be packed in plastic bags. These bags could cause suffocation. Keep away from children and pets.
- · To reduce the risk of injury, close supervision is necessary when using this product near children.

CAUTION

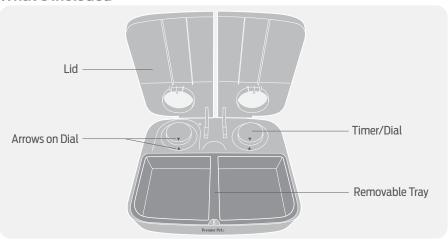
- Do not use this pet feeder with dogs or cats less than 6 months old, those unable to reach the food tray or with any physical disability.
- · Intended for use with dogs or cats only.
- · Before leaving for extended time, always replace batteries with new batteries.
- · Check operation frequently to be sure the feeder is dispensing properly.

NOTICE

- Do NOT use outdoors, FOR INDOOR, HOUSEHOLD USE ONLY.
- · For dry or semi-moist food use only. DO NOT use wet, canned or moist food.
- · Pet feeder should be placed on level surface.
- Do NOT place any foreign object in the pet feeder.
- · Do NOT dissemble the pet feeder other than as instructed.
- Do NOT allow electronics to contact liquids.
- · Use only ALKALINE batteries for proper operation of the feeder.
- · Read all instructions before operating product. Save these instructions for future reference.
- Do NOT mix old and new batteries.
- · Do NOT mix standard, alkaline or rechargeable batteries.
- · Do NOT use rechargeable batteries.
- Exhausted batteries should be removed immediately. Do not dispose of batteries with household waste

SAVE THESE INSTRUCTIONS

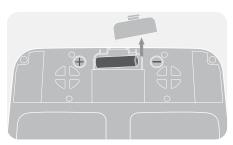
What's Included



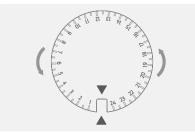
How it Works

The Premier Pet™ Automatic Timer Pet Feeder - 2 Meal provides a convenient and healthy solution to feed your pet 2 pre-portioned meals within a 24-hour period. You have the option of feeding with dry or semi-moist food and up to 1½ cups per meal (3 cups capacity). The simple-to-use timer design helps control your pet's weight and establish a healthy eating routine when you're busy or away from home. The BPA free plastic tray is removable for easy cleaning and is dishwasher safe

Setup & Operating Instructions



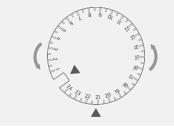
Remove the battery door located on the bottom of the feeder. Insert the (+) positive end of the AA alkaline battery (not included) first, then the (-) negative end into the compartment until it clicks into place. Replace battery door. Your feeder is now on!



2. To open the feeder, align arrow on dial to the arrow on the feeder



3. Fill each tray with dry or semi-moist food (up to 1 1/2 cups max each). Level the food and close the lids.



4. Decide on feeding times for your pet and then count how many hours the feeding times are from your CURRENT time - the number of hours is what you will set the timers for. For example, if it's 8 AM and you set one dial to 4 and one to 9, then the corresponding lids will open at 12 pm and

Tips & Maintenance

- · Insert the + (positive) end of AA alkaline battery, then the negative end.
- Do not overfill trays. Overfilling trays could cause lids to jam (1 1/2 cups max each tray).

Cleaning the Feeder

- The removable trav is dishwasher safe.
- Wipe feeder with a non-abrasive cloth.
- · Make sure all parts are rinsed and completely dry before reassembling the feeder.
- · DO NOT submerge the feeder in water at any time, as this may damage electronic parts.

Terms of Use and Limitation of Liability

Terms of Use

The use of this product is subject to your acceptance without modification of the terms, conditions and notices contained with this product. Use of this product implies acceptance of all such terms, conditions, and notices. If you do not wish to accept these terms, conditions, and notices, please return the product, unused, in its original packaging and at your own cost and risk to the relevant Customer Care location together with proof of purchase for a full refund

2. Proper Use

Proper Use includes, without limitation, reviewing the entire Product Manual and any specific safety information statements. The specific temperament or size/weight of your pet may not be suitable for this product. If you are unsure whether this product is appropriate for your pet, please consult your veterinarian or certified trainer prior to use. For products used with pets where training is desired, Radio Systems Corporation recommends that these training products are not used if your pet is aggressive and accepts no liability for determining suitability in individual cases.

No Unlawful or Prohibited Use

This product is designed for use with pets only. This product is not intended to harm, injure or provoke. Using this product in a way that is not intended could result in violation of Federal, State or local laws.

4. Limitation of Liability

In no event shall Radio Systems Corporation or any of its associated companies be liable for (i) any direct, indirect, punitive, incidental, special or consequential damage and/or (ii) any loss or damages whatsoever arising out of or connected with the use or misuse of this product. The Purchaser assumes all risks and liability from the use of this product to the fullest extent permissible by law.

5. Modification of Terms and Conditions

Radio Systems Corporation reserves the right to change the terms, conditions and notices governing this product from time to time. If such changes have been notified to you prior to your use of this product, they shall be binding on you as if incorporated herein.

Warranty

One Year Non-Transferable Limited Warranty

This product has the benefit of a limited manufacturer's warranty. Complete details of the warranty applicable to this product and its terms can be found at www.premierpet.com.



Important Recycling Advice

Please respect the Waste Electrical and Electronic Equipment regulations in your country. This equipment must be recycled. At the end of the product life, do not place it in the normal municipal waste system. Please check the regulations in your area or return it to where it was purchased so that it can be placed in our recycling system. If these options are not possible, please contact the Customer Care Center for further information

7

Premier Pet



Radio Systems Corporation 10427 PetSafe Way Knoxville, TN 37932 +1 (866) 381-2785 premierpet.com EW400-2445

©2020 Radio Systems Corporation